Summary of Survey Results: 2020 to 2024

Applied filters:

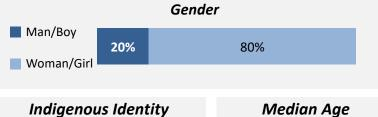
CPC: VCC: Dance;



48 **Cohort** 5 Respondents 10% Response Rate

Description of Survey Respondents

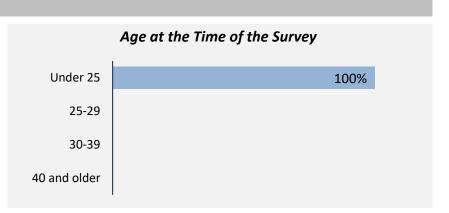
Demographics





Based on domestic students only.

Median Age



Further Education

40%

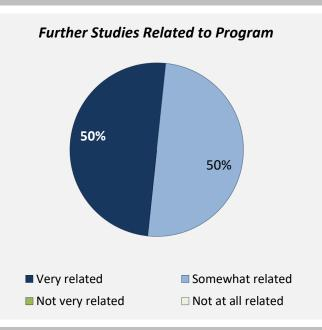
took further studies after graduating from their program

50%

of those who had taken further studies said their program prepared them well

40%

of respondents were currently studying



Of those who took further studies at a different institution:

100%

expected transfer credit


Of those who expected transfer credit:

Received transfer credit

0%

were very satisfied or satisfied with their transfer experience

Past Education



Respondents were asked if they took ABE or ESL courses during or prior to their studies

Adult Basic Education

0%

English as a Second Language

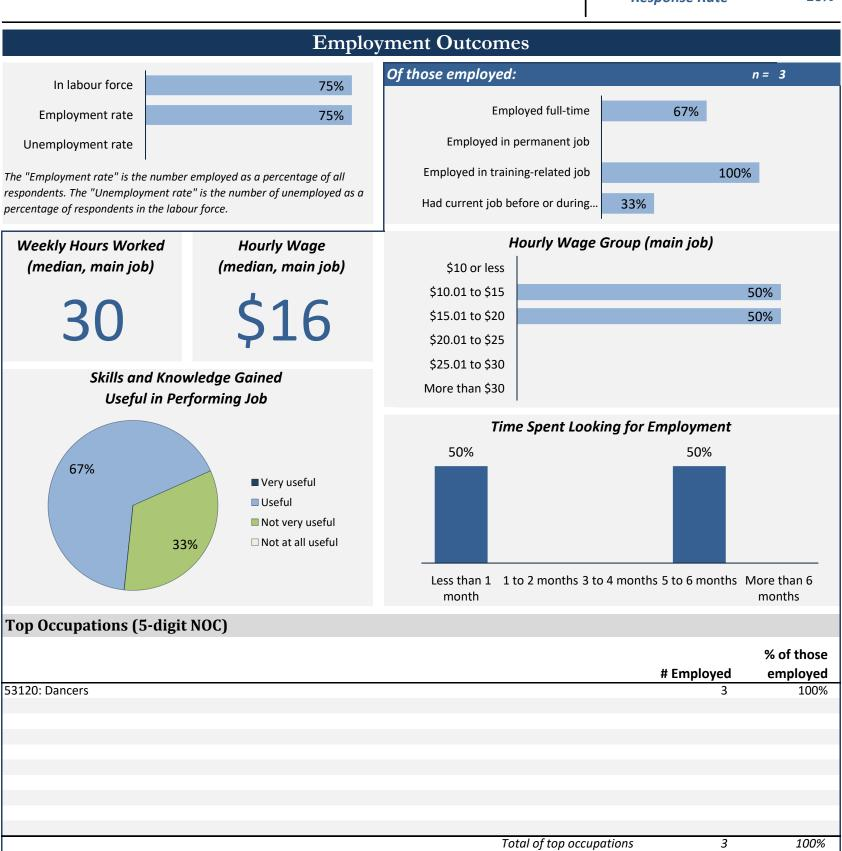
0%



Applied filters:

CPC: VCC: Dance;

Cohort 48
Respondents 5
Response Rate 10%



Total employed

3

BC Student
Outcomes

Applied filters:

CPC: VCC: Dance;

Cohort 48
Respondents 5
Response Rate 10%

Skill Development and Post-Secondary Experience

100%

said they were very satisfied or satisfied with the education they received.

