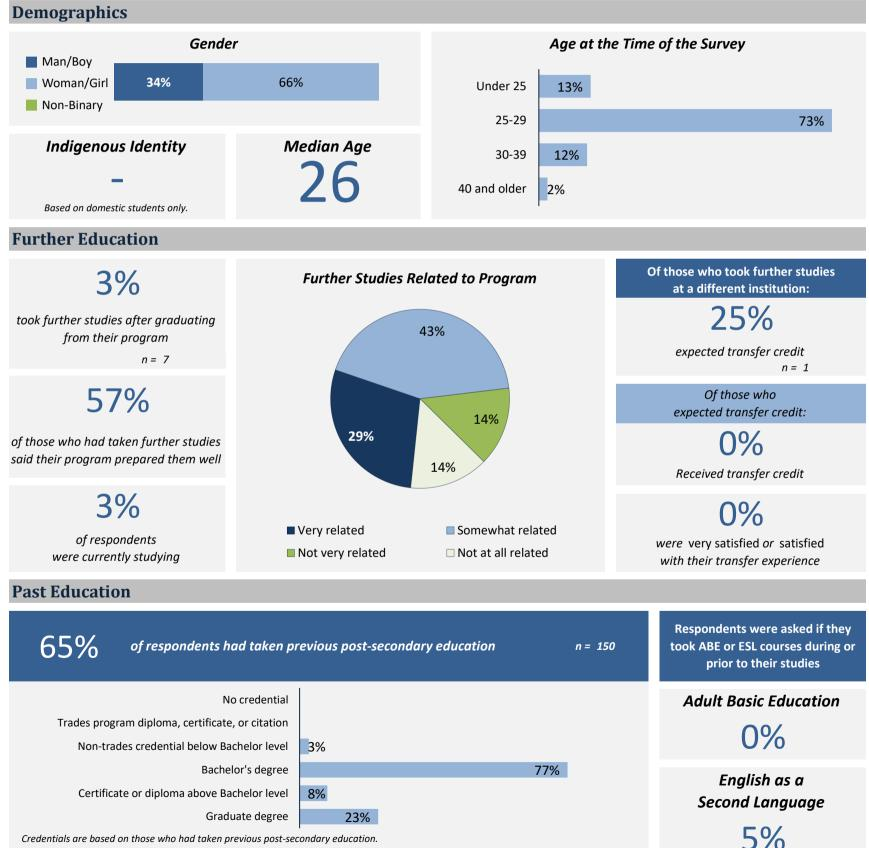
Applied filters:

CPC: VCC: Canadian Business Management;

BC Student Outcomes

Cohort	503		
Respondents	233		
Response Rate	46%		



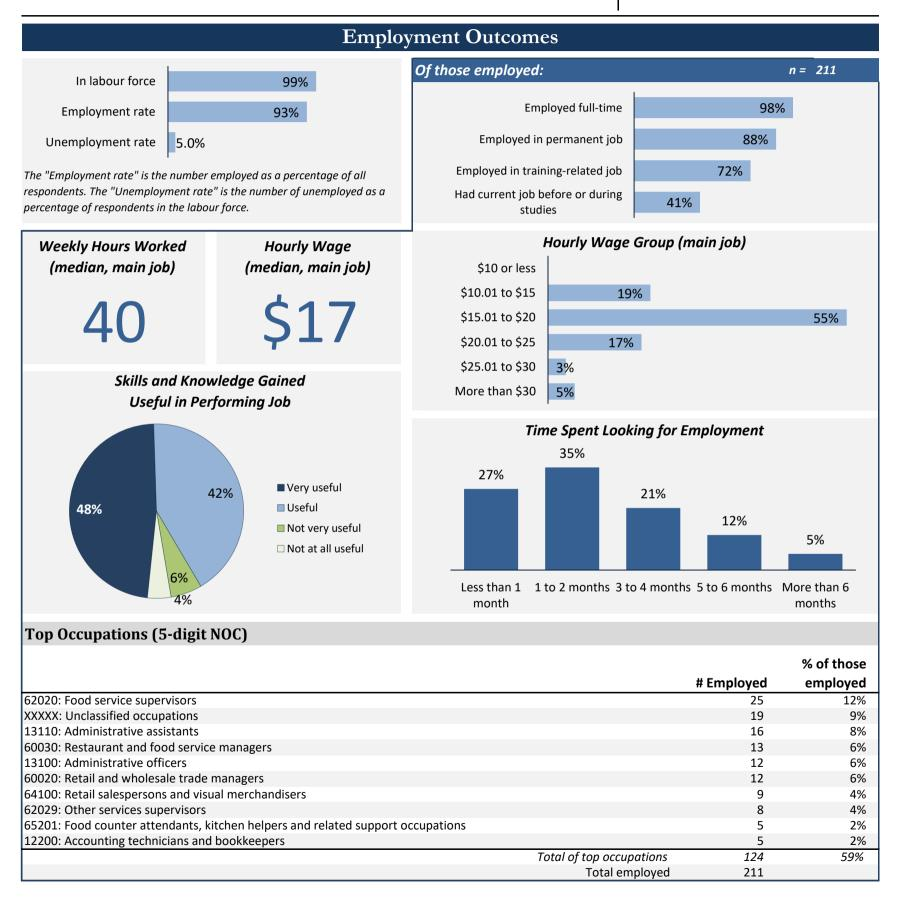
Description of Survey Respondents

Respondents could report more than one type of post-secondary credential.

Applied filters: CPC: VCC: Canadian Business Management;

BC Student

Cohort	503
Respondents	233
Response Rate	46%



Applied filters: CPC: VCC: Canadian Business Management;

🖾 BC Student] Outcomes

Cohort	503
Respondents	233
Response Rate	46%

Not

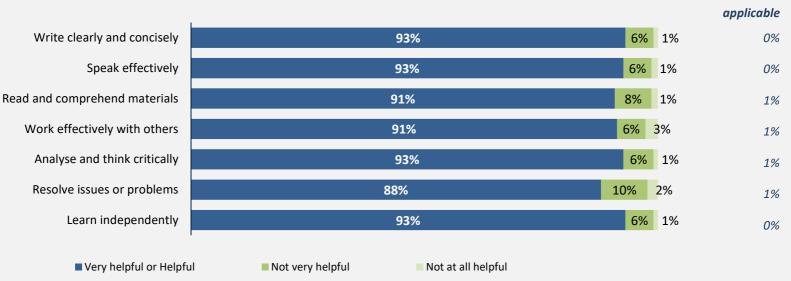
Not

Skill Development and Post-Secondary Experience

92%

said they were very satisfied or satisfied with the education they received.

Skill Development



Percentages are based on those who gave a valid rating, excluding those who said Not applicable.

Satisfaction with Post-Secondary Experience

				applicable
Quality of instruction	82%	14%	<mark>4%</mark>	0%
Amount of practical experience	73%	20%	7%	2%
Organization of program	85%	8%	6%	0%
Covering topics relevant to field	78%	18%	<mark>4%</mark>	0%
Covering standards used	80%	14%	6%	0%

Very good or Good Adequate Poor or Very poor

Percentages are based on those who gave a valid rating, excluding those who said Not applicable.