Trades Training Type:

Progressive apprenticeship, Traditional apprenticeship, Trades foundation, and Trades-related vocational programs

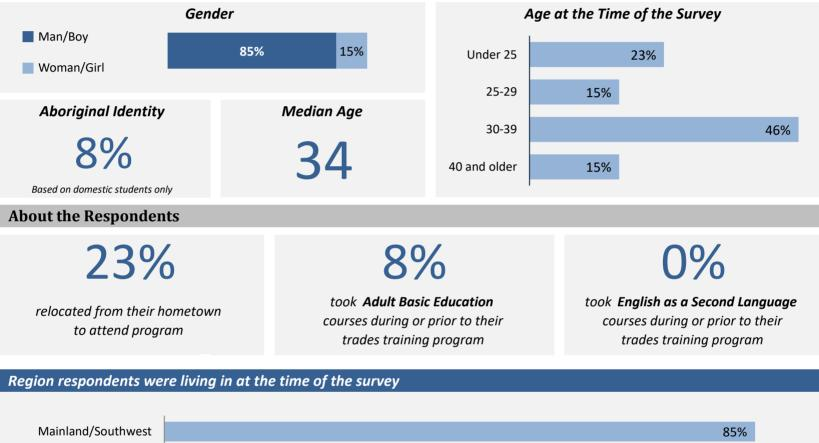
BC Student Dutcomes


Applied filters: CPC: VCC: Auto Paint Apprentice;

| Cohort | 29 |
|---------------|-----------|
| Respondents | 13 |
| Response Rate | 45% |

Description of Survey Respondents

Demographics





Trades Training Type:

Applied filters:

Progressive apprenticeship, Traditional apprenticeship, Trades foundation, and Trades-related vocational programs

BC Student

| CPC: VCC: Auto Paint Apprentice; | | | | | Cohort espondents ponse Rate | 29 13 45% |
|--|------------------------------------|------------------------------------|-------------------------|-------------|------------------------------------|------------------------|
| Employment Outcomes | | | | | | |
| In the labour force 92% | | ployment rate 92% | | | employment | |
| The "Employment rate" is the number employed as a percentage of a The "Unemployment rate" is the number of unemployed as a percent | | n the labour force. | | | | |
| Of those employed: | | | | | n | = 12 |
| Employed full-time Employed in training-related job Employed in permanent position | | 100% 100% 100% | Hourly W (median, mo | - | | Worked main job) |
| Skills and Knowledge Gained Useful in Performing Job | | \$15 or less | Hourly Wa | ige Group (| 'main job) | |
| 75% ■ Very | useful | \$15.01 to \$20 \$20.01 to \$25 | | | 25% | 38% |
| | ewhat useful | \$25.01 to \$30 | 1 | .3% | 2370 | |
| Not very useful 25% Not at all useful | \$30.01 to \$35 \$35.01 to \$40 | 1 | .3% | | | |
| | | More than \$40 | 1 | .3% | | |
| Top Occupations (5-digit NOC) | | | | | # employed | % of those employed |
| 72411: Auto body collision, refinishing and glass techni 92020: Supervisors, motor vehicle assembling 60020: Retail and wholesale trade managers | cians and damag | e repair estimators | | | 10 1 1 | 83% 8% 8% |

| Total of top occupations | 12 | 100% |
|--------------------------|----|------|
| Total employed | 12 | |

Trades Training Type:

Progressive apprenticeship, Traditional apprenticeship, Trades foundation, and Trades-related vocational programs

Applied filters: CPC: VCC: Auto Paint Apprentice;

| C | BC Student |
|---|-------------------|
| | Outcomes |

| Cohort | 29 |
|---------------|-----------|
| Respondents | 13 |
| Response Rate | 45% |

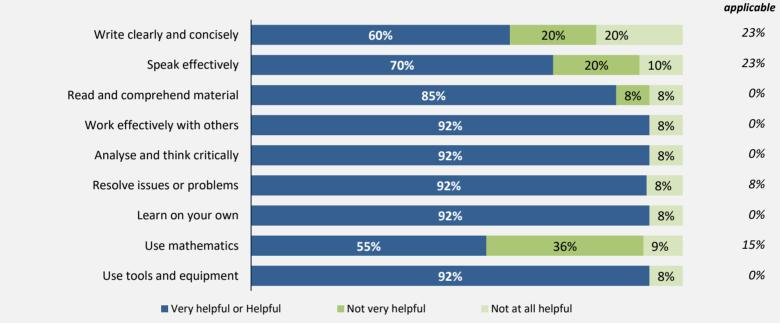
Not

Skill Development and Post-Secondary Experience

92%

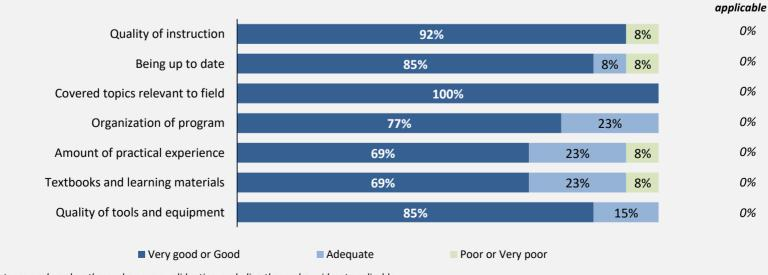
said they were very satisfied or satisfied with the education they received.

Skill Development



Percentages are based on those who gave a valid rating, excluding those who said not applicable.

Satisfaction with Post-Secondary Experience



Percentages are based on those who gave a valid rating, excluding those who said not applicable.

Not

Trades Training Type:

Progressive apprenticeship, Traditional apprenticeship

BC Student **Outcomes**

Applied filters: CPC: VCC: Auto Paint Apprentice;

| Cohort | 29 |
|---------------|-----------|
| Respondents | 13 |
| Response Rate | 45% |

Apprenticeship programs

In-School Experiences

